

ISPPP 2017



FINAL PROGRAM

Dr. Barry Boyes
Advanced Materials Technology
Prof. Ron Orlando


Prof. Ron Orlando University of Georgia

▶ SYMPOSIUM/EXHIBIT MANAGER

Ms. Janet Cunningham Barr Enterprises 301.668.6001 janet@barrconferences.com

LinkedIn.com/in/BarrEnterprises







Science Together





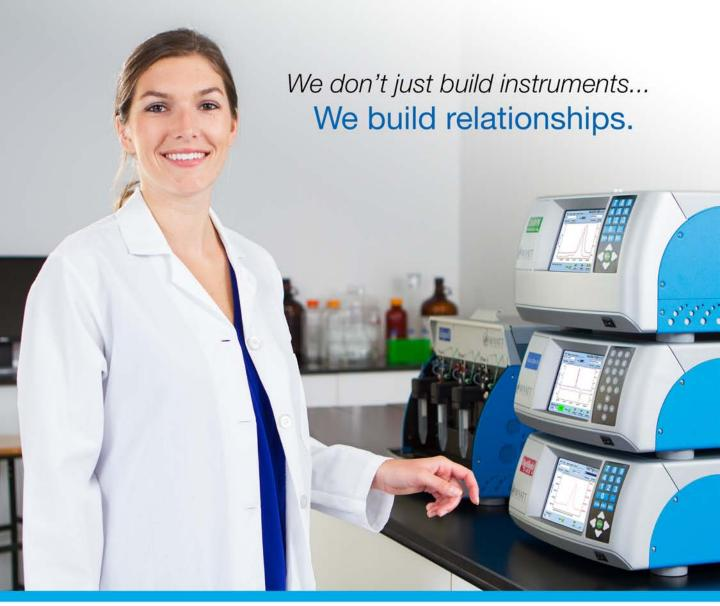
A new standard in FPLC

AZURA® Bio LC

- Flexible and modular design enables countless module combinations and protein purification applications
- Easily scalable up to 1000 ml/min
- Powerful FPLC software PurityChrom®
- Variety of great detectors to make your sample visible



FPLC – designed for your methods. Learn more at: www.knauer.net/azurabio



Essential biophysical characterization

Wyatt's multi-angle light scattering (MALS) and dynamic light scattering (DLS) instruments operate in multiple formats: interfaced to separation methods like SEC or FFF, in cuvettes or microwell plates, or in conjunction with stop-flow. Around the globe, these products consistently provide the answers scientists rely on for essential characterization of their proteins and other macromolecules.

To learn how Wyatt Technology's light scattering toolkit can meet your biophysical characterization and screening challenges, stop by our booth, contact us at info@wyatt.com or visit www.wyatt.com/Solutions.





Accelerate your biopharma workflows with Shimadzu

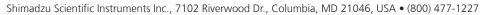
At Shimadzu, we're focused on providing a total solution to biopharmaceutical workflows with an expansive portfolio of instrumentation that provides unparalleled performance. Utilize our precise, reliable platforms for research and discovery/development applications to clinical trials and quality management.

Key platforms include:

- ✓ Ultra-Fast & Sensitive LC-MS/MS for Quan Workflows (LCMS-8060)
- ✓ LC-MS/MS Method Package for Cell Culture Media Profiling
- ✓ Simplified Sample Prep Solution for Antibody Bioanalysis (nSMOL Antibody BA Kit)
- ✓ Ultra Fast Protein Digestion Platforms (Perfinity Workstation & iDP)
- ✓ Ultra High Mass Analysis of Aggregates & Protein Complexes (MegaTOF)
- ✓ Truly Inert Platform for Bioseparations (Prominence Inert LC System)
- ✓ Analysis of Polysorbates (Co-Sense for Biological Analysis)
- ✓ Protein Sequencers (PPSQ-51A/53A)

Learn more about Shimadzu's Biopharmaceutical solutions. Visit us online at

www.ssi.shimadzu.com







37th International Symposium and Exhibit on the SEPARATION OF PROTEINS, PEPTIDES AND POLYNUCLEOTIDES

ISPPP-2017 Scientific Program

July 19-21, 2017 in Philadelphia, PA, USA www.isppp.org

Separation, Purification, and Characterization of Biologically Important Molecules

The premier meeting where scientists from around the world deliver cutting-edge presentations that address key developments and applications, productivity and financial challenges, and novel approaches related to biological molecule separations and analysis. Presenters also showcase their work in the poster sessions, creating a vibrant, interesting, and up-to-date display of the very latest scientific advances in the areas dealing with the separation, purification, and characterization of biologically important molecules.

Wednesday, July 19, 2017

7:30 AM	Symposium Registration Open
10:10 AM – 7:45	PM Exhibition Open Location: Commonwealth Hall B/C, Exposition/Poster Session Hall, 2nd floor
8:20 AM	Welcome and Opening Comments Location: Commonwealth Hall A, 2nd floor
	Wednesday Session 1. LC Analysis for Therapeutic Proteins Session Chair: Joseph Glajch, Momenta Pharmaceuticals, Cambridge, MA, USA Location: Commonwealth Hall A, 2nd floor
	-101 Overview of Analytical Needs for Therapeutic Proteins and Biosimilars. Joseph Glajch, Momenta Pharmaceuticals, Cambridge, MA, USA
i	-102 Separations and Quantitation of Free Thiols and Disulfide Related Variants n Therapeutic Monoclonal Antibodies. <u>Taylor Zhang</u> , Genentech, Protein Analytical Chemistry, South San Francisco, CA, USA
E	L-103 Using the Hybrid Immunoaffinity/LC-MS technique to Understand the Biotransformation of Biotherapeutics. Eric Yang, GlaxoSmithKline, RD Platform Technology & Science, King of Prussia, PA, USA
á	L-104 N-Glycan Analysis of Monoclonal Antibodies using RapiFluor Kit (Waters) and InstantPC Kit (Prozyme) by HILIC UPLC Method Coupled with FLR-QDa Detection. Anulfo Valdez, Saileshkumar Patel, Bristol-Myers Squibb, Princeton, NJ, USA
	Break and Social in Exhibition/Poster Session Hall Location: Commonwealth Hall B/C, Exposition/Poster Session Hall, 2nd floor

Wednesday, July 19, 2017

Wednesday Session 2. Protein Isolation and Purity Analysis

	Session Chair: Milton Hearn, Monash University, Clayton, Australia Location: Commonwealth Hall A, 2nd floor
10:40 AM	L-105 Process Development for the Purification of Glycoproteins from Animal Tissue. Sonja Berensmeier, Veronika Schömig, Technical University of Munich, Munich, GERMANY
11:05 AM	L-106 Multiple, Simultaneous, Independent Gradients for a Versatile Multidimensional Liquid Chromatography. Part II: Application 2: Computer Controlled pH Gradients in the Presence of Urea Provide Improved Separation of Proteins: Stability Influenced Anion and Cation Exchange Chromatography. Allen Hirsh, Latchezar Tsonev, Cryobiophysica Inc., Chevy Chase, MD, USA; Cryobiophysica Inc., Sofia, BULGARIA
11:30 AM	L-107 Identification of a Host Cell Protein Impurity in Potential Therapeutic Protein, P1. Deepti Ahluwalia, Harbhajan Dhillon, Thomas Slaney, Hangtian Song, Heather Boux, Sheetal Mehta, Lei Zhang, Anulfo Valdez, Tapan Das, Bristol-Myers Squibb, Pennington, NJ, USA
11:55 AM	PAUSE, EXHIBITION, POSTERS (lunch on own) Location: Commonwealth Hall B/C, Exposition/Poster Session Hall, 2nd floor
12:00–1:15 PM	Wednesday Free Vendor Seminar Sponsored by Wyatt Technology Corporation "Analyzing Protein and Polymer Molecular Weight with SEC-MALS" Presenter: Eric Seymour, Applications Scientist, Wyatt Technology Location: Adams Room, 3rd floor (light lunch will be provided) Must register at the Wyatt Technology exhibit by Wednesday @10:40 AM
	Wednesday Session 3. Analysis of Protein Modifications Session Chair: Stephanie Schuster, Advanced Materials Technology, Wilmington, DE, USA Location: Commonwealth Hall A, 2nd floor
1:45 PM	L-108 Advances in the Separation of Post-translational Modifications using Capillary Electrophoresis – Mass Spectrometry. Herbert Lindner, Bettina Sarg, Klaus Faserl, Innsbruck Medical University, Innsbruck, AUSTRIA
2:10 PM	L-109 Analysis of Exosomes from Patient Serum Samples. Mingrui An, Kyle Cuneo, David Lubman, University of Michigan, Ann Arbor, MI, USA
2:35 PM	L-110 NISTmAb Characterization: Purity, Charge Heterogeneity and Glycan Analyses on a Single Platform. Esme Candish, Bryan Fonslow, Chitra Ratnayake, Mervin Gutierrez, Andras Guttman, SCIEX, Brea, CA, USA
3:00 PM	L-111 LC-MS/MS of Glycopeptides and Glycans: Breaking Isomer Barriers. Yehia Mechref, Texas Tech University, Lubbock, TX, USA
3:25 PM	Break and Social in Exhibit/Poster Session Hall Location: Commonwealth Hall B/C, Exposition/Poster Session Hall, 2nd floor

Wednesday, July 19, 2017

Wednesday Session 4. Post-translational Analysis Platforms

Session Chair: Joseph DeStefano, Advanced Materials Technology, Wilmington, DE, USA Location: Commonwealth Hall A. 2nd floor

3:55 PM L-112 Towards Integrated High Resolution and Rapid Analytical Platforms for the Structural Characterization of Post-translated Recombinant and Wild-Type Proteins.

Milton T. Hearn, Reinhard I. Boysen, Khose Mitri, Agron Matai, Yuanzhong Yang, Monash

University, Clayton, AUSTRALIA

4:20 PM

L-113 **The use of HILIC LC/MS to Describe Protein Modifications.** Ron Orlando¹, Emily Betchy¹, Majors Badgett¹, Barry Boyes², ¹University of Georgia, Athens, GA, USA;

²Advanced Materials Technology, Wilmington, DE, USA

L-114 Tutorial-I. Effect of Salts on Retention of Neutral Solutes in HILIC and HIC-4:45 PM

MS of Proteins with Volatile Solvents. Andrew Alpert, PolyLC Inc., Columbia, MD, USA

5:45 PM Pause

6:15 – 7:45 PM WELCOME MIXER & POSTER PRESENTATIONS in Exhibition/Poster Session Hall

Location: Commonwealth Hall B/C, Exhibition/Poster Session Hall, 2nd floor

Thursday, July 20, 2017

8:00 AM Symposium Registration Open

Location: Commonwealth Hall, floor 2

Exhibition Open 10:10 AM - 4:10 PM

Location: Commonwealth Hall B/C, Exhibition/Poster Session Hall, 2nd floor

Thursday Session 5. Analyses of Peptides and Smaller Molecules

Session Chair: Robert S. Hodges, University of Colorado, Denver, CO, USA

Location: Commonwealth Hall A, 2nd floor

8:30 AM L-115 Positively Charged Amphipathic α-Helical Peptides as Standards to

Evaluate Column Performance in Reversed-phase Chromatography. Andrew Byers¹, Sean

Ankarlo¹, Ziqing Jiang², Colin Mant², Robert Hodges², ¹Regis University, Denver, CO, USA;

²University of Colorado, Aurora, CO, USA

L-116 Comparison of Phenyl- and C18- Bonded-phases to Obtain Separation 8:55 AM

> Selectivity of Peptide Mixtures. Benjamin Libert, Chuping Luo, Conner McHale, Mark Haynes, Stephanie Schuster, Joe DeStefano, Barry Boyes, Advanced Materials Technology, Wilmington,

DE, USA

9:20 AM L-117 Analytical Strategies and Methodologies for Purity Assessment of

> Macrocyclic Peptides in a Pharmaceutical Drug Discovery Setting. Jingfang (Jenny) Cutrone, Xiaohua (Stella) Huang, Edward Kozlowski, Adrienne Tymiak, Bristol-Myers Squibb,

Wallingford, CT, USA

9:45 AM L-118 Challenges and Strategies in Trace Analysis of Small Molecule Process

Impurities using LC-MS/MS in Biotherapeutic Protein Development. Zheyuan Luo, Kristen

Nields, Shelly Ji, Jessika Feliciano, Gulnur Elove, Janssen Research and Development,

Malvern, PA, USA

10:10 AM Break/Social in Exhibition/Poster Session Hall

Location: Commonwealth Hall B/C, Exhibition/Poster Session Hall, 2nd floor

Thursday, July 20, 2017

	Thursday Session 6. Affinity Methods Session Chair: Alois Jungbauer, BOKU, Vienna, Austria Location: Commonwealth Hall A, 2nd floor
10:40 AM	L-119 Design of Affinity Tags for Bare Surfaces. Silvia Blank-Shim, Sebastian Schwaminger, Paula Fraga García, Sonja Berensmeier, Technical University of Munich, Munich, GERMANY
11:05 AM	L-120 Novel Pseudo-affinity Strategy for the Purification of Influenza Virus-like Particles. Sofia B. Carvalho ¹ , A. Raquel Fortuna ² , Paula M. Alves ¹ , Michael Wolff ^{2,3} , Udo Reichl ^{2,4} , Manuel J.T. Carrondo ^{1,5} , <u>Cristina Peixoto¹</u> , ¹ iBET/ITQB, Oeiras, PORTUGAL; ² Max Planck Institute for Dynamics of Complex Technical Systems, Magdeburg, GERMANY; ³ University of Applied Sciences, Giessen, GERMANY; ⁴ Otto von Guericke University, Magdeburg, GERMANY; ⁵ Universidade Nova de Lisboa, Monte da Caparica, PORTUGAL
11:30 AM	L-121 Site-specific Immobilization of Affinity Ligand Proteins on the Surfaces of Polymer-based Solid Supports. Yoichi Kumada, Jun-ichi Horiuchi, Kyoto Institute of Technology, Kyoto, JAPAN
11:55 AM	PAUSE, EXHIBITION, POSTERS (lunch on own) Location: Commonwealth Hall B/C, Exposition/Poster Session Hall, 2nd floor
12:00-1:15 PN	Thursday Free Vendor Seminar Sponsored by Agilent Technologies "Learn the Latest Developments in Chromatography and High Performance LC/Q-TOF Eliminating Workflow Limitations" Alex Zhu, Agilent Technologies BioPharma Applications Specialist Location: Adams Room, 3rd floor (light lunch will be provided) Must register at the Agilent Technologies exhibit by Wednesday @10:40 AM
	Thursday Session 7. Higher Order Structures and Reference Materials Session Chair: Ron Orlando, University of Georgia, Athens, GA, USA Location: Commonwealth Hall A, 2nd floor
1:45 PM	L-122 HX MS: The Current State of the Art. Walter Englander, University of Pennsylvania, Philadelphia, PA, USA
2:25 PM	L-123 Structural Biology in the Gas Phase: New Techniques for the Rapid Analysis of Protein Sequence, Structure and Stability. Brandon Ruotolo, Yuwei Tian, Daniel Polasky, Daniel Vallejo, University of Michigan, Ann Arbor, MI, USA
2:50 PM	L-124 High Resolution Hydroxyl Radical Footprinting: Integrating Molecular Modeling with Covalent Labeling LC-MS. Boer Xie ¹ , Amika Sood ¹ , Robert J. Woods ¹ , <u>Joshua S. Sharp²</u> , ¹ University of Georgia, Athens, GA, USA; ² University of Mississippi, University, MS, USA
3:15 PM	L-125 NISTmAb Reference Material 8671: A Research Tool to Advance Biopharmaceutical Characterization. John Schiel, Trina Formolo, Katharina Yandrofsky, Abigail Turner, National Institute of Standards and Technology (NIST), Rockville, MD, USA

Break, Social and Poster Presentations in Exhibition/Poster Session Hall

Location: Commonwealth Hall B/C, Exposition/Poster Session Hall, 2nd floor

3:40 PM

Thursday, July 20, 2017

Thursday Session 8. Aggregates and Particles in Proteins

Session Chair: Taylor Zhang, Genentech, South San Francisco, CA, USA Location: Commonwealth Hall A, 2nd floor

4:10 PM L-126 A New Anionic and Butyl Mixed Mode Resin for Removal of mAb

Aggregates in a Flow through Downstream Polishing Format after Protein A Capture. Yoshihiro Matsumoto¹, Shigeyuki Aoyama², Malcolm G. Pluskal³, Yatsuto Umeda¹, ¹JNC Japan, Yokohama, JAPAN; ²JNC Japan, Tokyo, JAPAN; ³JNC America, Littleton, MA, USA

Tokonama, JAPAN, JNC Japan, Tokyo, JAPAN, JNC America, Littleton, MA, OSA

4:35 PM L-127 Quantification of Virus-like Particles by Size-exclusion Chromatography

and Nanoparticle Tracking Analysis. Alois Jungbauer, Petra Steppert, BOKU, Vienna,

AUSTRIA

5:00 PM L-128 Tutorial-II. De Novo Designed and Synthesized Peptide Standards for

Effective Monitoring of Column Performance and Separation Protocol Development for CEX, HILIC and RP-HPLC of Peptide Mixtures. Colin Mant, University of Colorado Denver,

Aurora, CO, USA

6:00 PM Pause

6:30 – 8:30 PM **CONFERENCE BANQUET** (Ticket Required)

Location: Whiskey and Rye Room

(lobby floor in private dining space within the restaurant)

Friday, July 21, 2017

8:00 AM	Symposium Registration Open		
	Friday Session 9. Processes and Analytics for IgGs-I Session Chair: James Martosella, Janssen Research & Development, Malvern, PA, USA Location: Commonwealth Hall A, 2nd floor		
8:30 AM	L-129 LC and LC/MS Analysis of mAbs Resolved using Large Pore Superficially Porous Particle Columns. <u>Barry Boyes</u> , Stephanie Schuster, William Miles, Ben Libert, Brian Wagner, Joseph DeStefano, Advanced Materials Technology, Wilmington, DE, USA		
8:55 AM	L-130 High Throughput and Robust Method of Analysis of a Variety of Immunoglobulin G Derived from Multiple Sources and from Crude Feedstock using an Analytical Protein A Affinity Chromatography Column. Keegan Gike, Atis Chakrabarti, Tosoh BioScience LLC, King of Prussia, PA, USA		
9:20 AM	L-131 Evaluation of High Throughput Technology for Process Characterization: A Potential to Replace AKTA Lab Scale with Robocolumns. Ashish Sharma, Catherine Grimm, Hai Hoang, Amgen Inc., Cambridge, MA, USA		
9:55 AM	L-132 Modular Approaches for Diverse Molecules: Reinventing Smart Bioprocessing. Stefan Schmidt, Rentschler Biotechnology, Laupheim, GERMANY		
10:20 AM	Break Location: Commonwealth Hall Foyer, 2nd floor		
	Friday Session 10. Processes and Analytics for IgGs-II Session Chair: Mark Schure, Kroungold Analytical, Bluebell, PA, USA Location: Commonwealth Hall A, 2nd floor		
10:50 AM	L-133 Online Monitoring of Quantity, Purity and Potency of an Antibody Capture Process. Nicole Walch ¹ , Dominik Sauer ¹ , Edit Felfoldi ¹ , Theresa Scharl-Hirsch ¹ , Michael Melcher ² , Friedrich Leisch ² , Alois Jungbauer ² , Astrid Dürauer ² ; ¹ Austrian Centre of Industrial Biotechnology, Vienna, AUSTRIA; ² BOKU Vienna, Vienna, AUSTRIA		
11:25 AM	L-134 Reversed-phase Separation Strategies for the Development of Bispecific Monoclonal Antibodies. <u>James Martosella</u> , Geetha Goparaju, Janssen Research & Development, Malvern, PA, USA		
12:00 PM	Closing Remarks and Adieu		

ISPPP 2017 Poster Presentations

P-135	Enhanced Peptide and Oligonucleotide Purification via Novel Orthogonal, Doped Reverse Phase Chromatography. <u>Jurgen Machielse</u> ¹ , Joachim Kinkel ² , Andrea Wild ¹ , Timothy O`Mara ³ , ¹ Zeochem AG, Uetikon am See, SWITZERLAND; ² TU Nuerenberg, Nuerenberg, GERMANY; ³ Itochu Chemicals America Inc., White Plains, NY, USA
P-136	Separation of Highly Charged (+5 to +10) Amphipathic α-Helical Peptides by Cation-exchange and Reversed-phase HPLC. Colin Mant, Ziqing Jiang, Robert Hodges, University of Colorado, Aurora, CO, USA
P-137	N-Glycan Analysis of Monoclonal Antibodies using RapiFluor Kit (Waters) and InstantPC Kit (Prozyme) by HILIC UPLC Method Coupled with FLR-QDa Detection. Saileshkumar Patel, Anulfo Valdez, Bristol-Myers Squibb, Pennington, NJ, USA
P-138	withdrawn
P-139	Computational Fluid Dynamics Simulations of Preparative Chromatography Columns using Radial Porosity Distribution Measured In situ by X-ray Nanotomography. Susanne Schweiger ¹ , Rupert Tscheliessnig ¹ , Tim Schroeder ² , Christine Gebski ² , James Peyser ² , Astrid Dürauer ³ , Alois Jungbauer ⁴ , Austrian Centre of Industrial Biotechnology, Vienna, AUSTRIA; Repligen, Waltham, MA, USA; BOKU, Vienna, AUSTRIA; BOKU, Vienna, MA, USA
P-140	Real-time Prediction of Potency, Purity and Concentration throughout a Chromatographic Capture Step of Basic Fibroblast Growth Factor 2. <u>Dominik Georg Sauer</u> ¹ , Nicole Walch ¹ , Edit Felföldi ¹ , Magdalena Mosor ¹ , Anna Carina Frank ¹ , Theresa Scharl-Hirsch ¹ , Michael Melcher ¹ , Friedrich Leisch ² , Alois Jungbauer ² , Astrid Dürauer ² , ¹ Austrian Center of Industrial Biotechnology, Vienna, AUSTRIA; ² University of Natural Resources and Life Sciences, Vienna, AUSTRIA
P-141	Application of Capillary Electrophoresis–Mass Spectrometry (CE-MS) for the Quantification of Mono-phosphorylated Isobaric Peptides. Bettina Sarg, Klaus Faserl, Herbert Lindner, Medical University Innsbruck, Innsbruck, AUSTRIA
P-142	Automated Two-step Purification of Mouse Antibody IgG1 with AZURA Bio LC Lab System. Yannick Krauke, Kate Monks, KNAUER Wissenschaftliche Geraete GmbH, Berlin, GERMANY
P-143	Peptide Mapping using Charge Hybrid/C18 Bonded Phase Column: Analysis of Posttranslational Modifications of Monoclonal Antibody. Suresh Babu C.V. ¹ , Linda Lloyd ² , Anne Blackwell ³ , Agilent Technologies, Bangalore, INDIA; ² Agilent Technologies, Church Stretton, UK; ³ Agilent Technologies, Little Falls, DE, USA
P-144	A Fully Automated Microchip Capillary Electrophoresis-ESI-MS System for High Throughput Analysis of Metabolites, Peptides, and Intact Proteins. J. Scott Mellors ¹ , Erin Redman ¹ , Joshua Guerrette ¹ , Michael Goodwin ² , ¹ 908 Devices, Carrboro, NC, USA; ² 908 Devices, Boston, NC, USA
P-145	Characterization of Monoclonal Antibodies and Antibody Drug Conjugates using Microfluidic CE-MS Technology. <u>Erin Redman</u> , Joshua Guerrette, Michael Goodwin, Scott Mellors, 908 Devices Inc., Boston, MA, USA

ISPPP 2017 Poster Presentations

P-146	Separation of HIV-1 gag VLP Variants using Polymer Grafted Chromatography Media. Patricia Pereira Aguilar ¹ , Tobias Amadeus Schneider ² , Toots Urve ³ , Andres Tover ³ , Alois Jungbauer ^{1,2} , ¹ University of Natural Resources and Life Sciences Vienna, AUSTRIA; ² Austrian Centre of Industrial Biotechnology, Vienna, AUSTRIA; ³ Icosagen, Tartumaa, ESTONIA
P-147	A Negative Mode Expanded Bed Chromatography Approach for Improving Human Mesenchymal Stem Cells Washing Strategies. Bárbara Cunha ¹ , Ricardo Silva ² , Margarida Serra ¹ , John Daicic ³ , Jean-Luc Maloisel ³ , John Clachan ³ , Anna Åkerblom ³ , Manuel Carrondo ⁴ , Cristina Peixoto ¹ , Paula Alves ¹ , ¹ iBET/ITQB-NOVA, Oeiras, PORTUGAL; ² iBET, Oeiras, PORTUGAL; ³ GE Healthcare, Uppsala, SWEDEN; ⁴ iBET/FCT-UNL, Oeiras, PORTUGAL
P-148	Assisting the Characterization of IgG Glycosylation with a Hydrophilic Interaction Liquid Chromatography Retention Model for Glycopeptides. Emily Betchy ¹ , Majors Badgett ¹ , Barry Boyes ² , Ron Orlando ¹ , ¹ University of Georgia, Athens, GA, USA; ² Advanced Materials Technology, Wilmington, DE, USA
P-149	Profiling the N-Glycosylation of Biotheraputic IgGs with HILIC-MRM Analysis of Trypsin Digested Culture Media. Ron Orlando, Tyler Fletcher, Gerardo Gutierrez, University of Georgia, Athens, GA, USA
P-150	Online Monitoring of Quantity, Purity and Potency of an Antibody Capture Process. Nicole Walch ¹ , Dominik Sauer ¹ , Edit Felföldi ¹ , Magdalena Mosor ¹ , Theresa Scharl-Hirsch ¹ , Michael Melcher ² , Friedrich Leisch ² , Alois Jungbauer ² , Astrid Dürauer ² , ¹ Austrian Centre of Industrial Biotechnology, Vienna, AUSTRIA; ² BOKU Vienna, Vienna, AUSTRIA
P-151	Evaluation of High Throughput Technology for Process Characterization: A Potential to Replace AKTA Lab Scale with Robocolumns. Ashish Sharma, Catherine Grimm, Hai Hoang, Amgen Inc., Cambridge, MA, USA
P-152	A Rapid Method for Testing of Long-term Alcohol Abuse based on IE-UHPLC. Werner Conze, Judith Vajda, Michael Marquardt, Egbert Müller, Tosoh Bioscience, Griesheim, GERMANY
P-153	High Resolution Chromatography Coupled with Mass Spectrometry for Therapeutic IgG1, IgG2, and IgG4. Mary Wirth, Alexis Huckabee, bioVidria, Inc., West Lafayette, IN, USA
P-154	Using All the Tools in the Toolbox: Characterization of a Novel Antibody-Drug Conjugate Mimic by Several Modes of Chromatography. Cory Muraco ¹ , Gary Oden ¹ , Kevin Ray ² , David Bell ¹ , ¹ MilliporeSigma, Bellefonte, PA, USA; ² MilliporeSigma, St. Louis, MO, USA
P-155	Novel Protein A Chromatography Resin Enables Elution by Heat, Salt and Acid. Walpurga Krepper, Alois Jungbauer, Peter Satzer, BOKU Vienna, Vienna, AUSTRIA
P-156	Orthogonality Measurements for Multidimensional Chromatography in Three and Higher Dimensional Separations. Mark Schure 1,2, Joe Davis, 1Kroungold Analytical, Inc. & Blue Bell, PA, USA; University of Delaware, Newark, DE USA; Southern Illinois University at Carbondale, Carbondale, IL, USA

Free Vendor Seminar Wednesday, July 19, 2017 @ 12:00-1:15 PM

12:00–1:15 PM Wednesday Free Vendor Seminar Sponsored by Wyatt Technology Corporation "Analyzing Protein and Polymer Molecular Weight with SEC-MALS"

Presenter: Eric Seymour, Applications Scientist, Wyatt Technology
Location: Adams Room, 3rd floor (light lunch will be provided)
Must register at the Wyatt Technology exhibit by Wednesday @10:40 AM

Molar mass is among the most important properties of a protein. Size exclusion chromatography is a well-established technique for protein characterization, often used to estimate molar mass. However, while SEC allows us to isolate protein aggregates and fragments, molar mass determined from column calibration is not always accurate. This seminar will explain how coupling multi-angle light scattering with SEC enables the determination of absolute molar mass without the need for reference standards. SEC-MALS works for glycoproteins, PEGylated proteins, and hydrophobic proteins that are not compatible with the traditional column calibration approach. Other case studies include ADCs, detection and quantification of aggregates, advantages of UPLC-SEC-MALS, and at-line process monitoring.

Free Vendor Seminar Thursday, July 20, 2017 @ 12:00-1:15 PM

12:00–1:15 PM Thursday Free Vendor Seminar Sponsored by Agilent Technologies "Learn the Latest Developments in Chromatography and High Performance LC/Q-TOF Eliminating Workflow Limitations"

Alex Zhu, PhD. Agilent Technologies BioPharma Applications Specialist Location: Adams Room, 3rd floor (light lunch will be provided)

Must register at the Agilent Technologies exhibit by Wednesday @10:40 AM

Bioanalytical LC/MS protein quantitation analysis is traditionally performed by monitoring signature peptides from enzymatically digested samples based on targeted multiple reaction monitoring (MRM) techniques. While this technique does offer the highest level of sensitivity, it has two significant limitations: inability to observe unexpected molecular species as well as possible artifacts introduced through sample handling. Quantifying at the intact protein level avoids these limitations, but faces separate challenges of sensitivity and reproducibility. Using the latest developments in chromatography and the high performance 6545XT AdvanceBio LC/Q-TOF, we establish a highly sensitive and reproducible quantitative method that spans an impressive linear dynamic range.

Gold Sponsors








Silver Sponsor





Bronze Sponsors





Media Partners

American Laboratory

































AGILENT TECHNOLOGIES - Gold Sponsor

2850 Centerville Road, Wilmington, DE 19808, USA 800-227-9770

http://www.agilent.com

Agilent Technologies is a worldwide provider of GC, LC, MS and Spectroscopy instruments, technologies, related consumables, support, services, and workflow solutions that enable labs to analyze, confirm and quantify substances of interest with confidence while maintaining the most stringent laboratory practices, from sample preparation to final report. Learn more www.agilent.com.

KNAUER Wissenschaftliche Geräte GmbH - Gold Sponsor

Hegauer Weg 38, 14163 Berlin, GERMANY 49 (0)30 809727-0

http://www.knauer.net

KNAUER Wissenschaftliche Geräte GmbH is a German family-owned global manufacturer and distributor of laboratory instrumentation founded in 1962. The company's portfolio includes HPLC, FPLC and UHPLC systems, preparative HPLC instruments and process LC solutions from high-resolution analysis to large scale purification. As an ISO 9001 and 14001 certified company KNAUER continuously strives for innovation. Its products have to date won more than 20 innovation awards. For more information on KNAUER, visit www.knauer.net.

LCGC

485F US Highway, 1 South, Iselin, NJ 08830, USA 732-596-0276

http://www.chromatographyonline.com

For 35 years, LCGC has been the gold standard relied upon by chromatographers for unbiased, technical information with a practical focus. Its mission is to enhance the productivity, efficiency, and the overall value of separation science globally. LCGC's columns and peer-reviewed articles continue to bring readers practical technical advice from respected experts in liquid and gas chromatography, including hyphenated techniques, capillary electrophoresis, supercritical fluid chromatography, and more.

MAC-MOD ANALYTICAL - Bronze Sponsor

103 Commons Court, Chadds Ford, PA 19317, USA 800-441-7508

http://www.mac-mod.com

MAC-MOD Analytical is your HPLC and UHPLC column expert. We use advanced state-of-the-art analytical software, leverage our 30+ years of technical expertise and manufacturing and distribution networks to help you solve your toughest application problems. Additionally, we provide up-to-date and accurate technical catalogs and reports from industry leading separation scientists to keep you informed of new technologies.

SHIMADZU SCIENTIFIC INSTRUMENTS - Silver Sponsor

7102 Riverwood Drive, Columbia, MD 21046, USA 410-381-1227

http://www.shimadzu.com

Celebrating our 20th year of manufacturing in the U.S., Shimadzu is at the forefront of developing HPLC/UHPLC instrumentation. We help chromatographers maximize their workflows by selecting the system best suited to their application. A recent example is the Nexera UC, a fully automated system combining on-line SFE and SFC in a single flow path. It enables automatic extraction of up to 48 samples followed by seamless transfer to SFC/MS for high-sensitivity detection of targets LC-MS/MS.



TOSOH BIOSCIENCE LLC - Bronze Sponsor

3604 Horizon Drive #100, King of Prussia, PA, 19406, USA 484-805-1219

http://www.tosohbioscience.com

Tosoh Bioscience LLC (TBL) is a major supplier of chromatography products worldwide, particularly to the pharmaceutical, biotechnology, and chemical industries. Whether your needs are basic biological research, drug discovery, medicinal chemistry, agriculture, manufacturing, or other industrial applications, TBL has the optimal solution. The company is a global leader in manufacturing high quality, innovative pre-packed HPLC columns and bulk resins with the TSKgel® and TOYOPEARL® brand names.

WYATT TECHNOLOGY CORPORATION - Silver Sponsor

6330 Hollister Avenue, Santa Barbara, CA 93117, USA 805-681-9009

http://www.wyatt.com

Wyatt Technology is the recognized leader in instrumentation and software for determining the absolute molar mass, size, charge and interactions of macromolecules and nanoparticles in solution. These tools include: in-line multi-angle static light scattering – SEC-MALS, high-throughput dynamic light scattering – DLS, high-sensitivity electrophoretic mobility – MP-PALS, field flow fractionation – FFF-MALS, automated composition gradients for interaction analysis – CG-MALS, differential refractometry, and differential viscosity. Wyatt's training, service and support are widely considered the industry benchmark of excellence.




ISPPP 2017 Media Partners

American Laboratory
American Pharmaceutical
Review
Analytical Scientist
Bioanalysis Zone
BioProcessing Journal

Chromatography Today GENews International Labmate IPT Innovations in Pharmaceutical Technology Journal of Separation science Lab Bulletin LCGC SelectScience.com Separation Science Technology Networks separationsNOW

Analytical Scientist

A magazine by analytical scientists, for analytical scientists





www.theanalyticalscientist.com

Print | Website | App | Mobile | Social Media



ONLINE and in **PRINT**, **CHROMATOGRAPHY TODAY** is read by qualified professionals involved in Separation Science.

Featuring in depth articles exploring the latest techniques within chromatography as well as industry news, product launches, case studies, training courses and exhibition updates.

For prices on advertising or to request a copy, please contact: sales@intlabmate.com

www.chromatographytoday.com

OVER 30,000

International **LABMATE**

A MULTI-CHANNEL AUDIENCE FOR MANUFACTURERS & SUPPLIERS TARGETING THE LABORATORY INDUSTRY ACROSS EUROPE & THE MIDDLE EAST

Market leading journals keeping you informed of all the latest products, technical articles and news. All available in print, online and now via our mobile app.

For prices on advertising or to request a copy, please contact: sales@intlabmate.com

www.labmate-online.com

OVER 72 DERS



Printed Journals

Technical Articles, Industry News, New Products and Show Reviews.



e-Bulletins

New products and Industry News directly to your inbox.



Website

Journal content plus directories, videos and e-learning.



e-Journals

The publication available to read on your laptop or mobile device.



CHROMATOGRAPHERS







global print





E-APP NOTE ALERTS





E-NEWSLETTERS

global digital



DIGITAL EDITIONS & APPS

WEBINARS

The Column

E-BOOKS U

CHROMATOGRAPHYONLINE.COM

ANALYTICAL TRAINING SOLUTIONS

Premier Training for Analytical Scientists

By way of a thank you, to you as a delegate at *ISPPP 2017* we are pleased to confirm a unique learning and resource initiative, put together especially for your laboratory.

In collaboration with thought leaders; Dr John Dolan, Tom Jupille, and Dr Matthew Klee, we are offering FREE access for you and all colleagues in your laboratory and/or other locations to all of our leading HPLC, LC-MS, GC, and GC-MS learning modules, covering everything from 'Fundamentals' to 'Advanced Method Development'.

Simply send Jackie Tan (jackie.tan@sepscience.com) the business email address(es) of any personnel in your laboratory wishing to take any of the courses below and we will ensure you all have open access to the following modules:

- The Fundamentals of HPLC
- HPLC Basics, Equipment & Troubleshooting
- HPLC & UHPLC Troubleshooting
- Advanced HPLC Method Development
- Principles of HPLC Validation
- Practical HPLC for Biopharmaceuticals
- LC-MS/MS for Chromatographers
- Introduction to GC
- Intermediate GC
- GC-MS for Operators and Method Developers

Don't miss out on this exceptional learning opportunity and send in your email address today!

brought to you by

SeparationScience

ChromatographyForum

OPEN AREA

Author Index

L = lecture P = poster

Α		E	
Ahluwalia, D	L-107	Elove, G	L-118
Åkerblom, A	L-147	Englander, W	L-122
Alpert, A	L-114	g,	
Alves, P M	L-120	F	
Alves, P M	L-147	Faserl, K	L-108
An, M	L-109		
Ankarlo, S	L-115	Faserl, K	L-141
Aoyama, S	L-126	Felföldi, E	L-133
-, -	-	Felföldi, E	L-140
В		Felföldi, E	L-150
	L 440	Feliciano, J	L-118
Badgett, M	L-113	Fletcher, T	L-149
Badgett, M	L-148	Foley, J	L-138
Bell, D	L-154	Fonslow, B	L-110
Berensmeier, S	L-105	Formolo, T	L-125
Berensmeier, S	L-119	Fortuna, A R	L-120
Betchy, E	L-113	Fraga García, P	L-119
Betchy, E	L-148	Frank, A C	L-140
Blackwell, A	L-143	_	
Blank-Shim, S	L-119	G	
Boux, H	L-107	Gebski, C	L-139
Boyes, B	L-113	Gike, K	L-130
Boyes, B	L-116	Glajch, J	L-101
Boyes, B	L-129	Goodwin, M	L-144
Boyes, B	L-148	Goodwin, M	L-145
Boysen, R I	L-112	Goparaju, G	L-134
Byers, A	L-115	Grimm, C	L-131
		Grimm, C	L-151
С		Guerrette, J	L-144
C.V., S B	L-143	Guerrette, J	L-145
Candish, E	L-110	Gutierrez, M	L-110
Carrondo, M J T	L-120	Gutierrez, G	L-149
Carrondo, M J T	L-147	Guttman, A	L-110
Carvalho, S B	L-120		
Chakrabarti, A	L-130	Н	
Clachan, J	L-147	Haynes, M	L-116
Conze, W	L-152	Hearn, M T	L-112
Cuneo, K	L-109	Hirsh, A	L-106
Cunha, B	L-147	Hoang, H	L-131
Cutrone, J	L-117	Hoang, H	L-151
		Hodges, R	L-115
D		Hodges, R	L-136
Daicic, J	L-147	Horiuchi, J-I	L-121
Das, T	L-107	Huang, X	L-117
DeStefano, J	L-116	Huckabee, A	L-153
DeStefano, J	L-129	ridonaboo, A	L 100
Dhillon, H	L-107	ı	
Dürauer, A	L-133	J	
Dürauer, A Dürauer, A	L-139	Ji, S	L-118
Dürauer, A Dürauer, A	L-139 L-140	Jiang, Z	L-115
		Jiang, Z	L-136
Dürauer, A	L-150		

Jungbauer, A	L-127	N	
Jungbauer, A	L-133	Nields, K	L-118
Jungbauer, A	L-139		
Jungbauer, A	L-140 L-146	0	
Jungbauer, A Jungbauer, A	L-140 L-150	O`Mara, T	L-135
Jungbauer, A	L-155	Oden, G	L-154
ourigoduoi, 7 t	2 .00	Orlando, R	L-113
K		Orlando, R	L-148
Kinkel, J	L-135	Orlando, R	L-149
Kita, C	L-138	В	
Kozlowski, E	L-117	P	1.404
Krauke, Y	L-142	Patel, S	L-104
Krepper, W	L-155	Patel, S Peixoto, C	L-137 L-120
Kumada, Y	L-121	Peixoto, C	L-147
		Pereira Aguilar, P	L-146
L		Peyser, J	L-139
Leisch, F	L-133	Pluskal, M G	L-126
Leisch, F	L-140	Polasky, D	L-123
Leisch, F Libert, B	L-150 L-116		
Libert, B	L-129	R	
Lindner, H	L-108	Ratnayake, C	L-110
Lindner, H	L-141	Ray, K	L-154
Lloyd, L	L-143	Redman, E	L-144
Lubman, D	L-109	Redman, E	L-145
Luo, C	L-116	Reichl, U	L-120
			I 100
Luo, Z	L-118	Ruotolo, B	L-123
Luo, Z			L-123
Luo, Z	L-118	Ruotolo, B	L-123 L-108
Luo, Z M Machielse, J	L-118 L-135	Ruotolo, B Sarg, B Sarg, B	L-108 L-141
M Machielse, J Maloisel, J-L	L-118 L-135 L-147	Ruotolo, B Sarg, B Sarg, B Satzer, P	L-108 L-141 L-155
Luo, Z M Machielse, J	L-118 L-135	Ruotolo, B Sarg, B Sarg, B Satzer, P Sauer, D G	L-108 L-141 L-155 L-133
M Machielse, J Maloisel, J-L Mant, C	L-118 L-135 L-147 L-115	Ruotolo, B Sarg, B Sarg, B Satzer, P Sauer, D G Sauer, D G	L-108 L-141 L-155 L-133 L-140
M Machielse, J Maloisel, J-L Mant, C Mant, C Mant, C Marquardt, M	L-118 L-135 L-147 L-115 L-128 L-136 L-152	Ruotolo, B Sarg, B Sarg, B Satzer, P Sauer, D G Sauer, D G Sauer, D G	L-108 L-141 L-155 L-133 L-140 L-150
Machielse, J Maloisel, J-L Mant, C Mant, C Mant, C Mant, C Marquardt, M Martosella, J	L-118 L-135 L-147 L-115 L-128 L-136 L-152 L-134	Ruotolo, B Sarg, B Sarg, B Satzer, P Sauer, D G Sauer, D G Sauer, D G Sauer, D G Scharl-Hirsch, T	L-108 L-141 L-155 L-133 L-140 L-150 L-133
Machielse, J Maloisel, J-L Mant, C Mant, C Mant, C Marquardt, M Martosella, J Mataj, A	L-118 L-135 L-147 L-115 L-128 L-136 L-152 L-134 L-112	Ruotolo, B Sarg, B Sarg, B Satzer, P Sauer, D G Sauer, D G Sauer, D G Sauer, D G Scharl-Hirsch, T Scharl-Hirsch, T	L-108 L-141 L-155 L-133 L-140 L-150 L-133 L-140
Machielse, J Maloisel, J-L Mant, C Mant, C Mant, C Marquardt, M Martosella, J Mataj, A Matsumoto, Y	L-118 L-135 L-147 L-115 L-128 L-136 L-152 L-134 L-112 L-126	Ruotolo, B Sarg, B Sarg, B Satzer, P Sauer, D G Sauer, D G Sauer, D G Scharl-Hirsch, T Scharl-Hirsch, T Scharl-Hirsch, T	L-108 L-141 L-155 L-133 L-140 L-150 L-133 L-140 L-150
Machielse, J Maloisel, J-L Mant, C Mant, C Mant, C Marquardt, M Martosella, J Mataj, A Matsumoto, Y McHale, C	L-118 L-135 L-147 L-115 L-128 L-136 L-152 L-134 L-112 L-116	Ruotolo, B Sarg, B Sarg, B Satzer, P Sauer, D G Sauer, D G Sauer, D G Sauer, D G Scharl-Hirsch, T Scharl-Hirsch, T	L-108 L-141 L-155 L-133 L-140 L-150 L-133 L-140
Machielse, J Maloisel, J-L Mant, C Mant, C Mant, C Marquardt, M Martosella, J Mataj, A Matsumoto, Y McHale, C Mechref, Y	L-118 L-135 L-147 L-115 L-128 L-136 L-152 L-134 L-112 L-126 L-116 L-111	Ruotolo, B Sarg, B Sarg, B Satzer, P Sauer, D G Sauer, D G Sauer, D G Scharl-Hirsch, T Scharl-Hirsch, T Scharl-Hirsch, T Scharl-Hirsch, T Schiel, J	L-108 L-141 L-155 L-133 L-140 L-150 L-133 L-140 L-150 L-125 L-125 L-125
Machielse, J Maloisel, J-L Mant, C Mant, C Mant, C Marquardt, M Martosella, J Mataj, A Matsumoto, Y McHale, C Mechref, Y Mehta, S	L-118 L-135 L-147 L-115 L-128 L-136 L-152 L-134 L-112 L-126 L-116 L-111 L-107	Ruotolo, B Sarg, B Sarg, B Satzer, P Sauer, D G Sauer, D G Sauer, D G Scharl-Hirsch, T Scharl-Hirsch, T Schiel, J Schmidt, S Schneider, T A Schömig, V	L-108 L-141 L-155 L-133 L-140 L-150 L-133 L-140 L-150 L-125 L-125 L-146 L-105
Machielse, J Maloisel, J-L Mant, C Mant, C Mant, C Marquardt, M Martosella, J Mataj, A Matsumoto, Y McHale, C Mechref, Y	L-118 L-135 L-147 L-115 L-128 L-136 L-152 L-134 L-112 L-126 L-116 L-111	Ruotolo, B S Sarg, B Sarg, B Satzer, P Sauer, D G Sauer, D G Sauer, D G Scharl-Hirsch, T Scharl-Hirsch, T Scharl-Hirsch, T Schiel, J Schmidt, S Schneider, T A Schömig, V Schroeder, T	L-108 L-141 L-155 L-133 L-140 L-150 L-133 L-140 L-150 L-125 L-132 L-146 L-105 L-105
M Machielse, J Maloisel, J-L Mant, C Mant, C Mant, C Marquardt, M Martosella, J Mataj, A Matsumoto, Y McHale, C Mechref, Y Mehta, S Melcher, M Melcher, M Melcher, M	L-118 L-135 L-147 L-115 L-128 L-136 L-152 L-134 L-112 L-126 L-116 L-111 L-107 L-133	Ruotolo, B S Sarg, B Sarg, B Satzer, P Sauer, D G Sauer, D G Sauer, D G Scharl-Hirsch, T Scharl-Hirsch, T Scharl-Hirsch, T Scherl, J Schmidt, S Schneider, T A Schömig, V Schroeder, T Schuster, S	L-108 L-141 L-155 L-133 L-140 L-150 L-133 L-140 L-150 L-125 L-132 L-146 L-105 L-105 L-139 L-116
M Machielse, J Maloisel, J-L Mant, C Mant, C Mant, C Marquardt, M Martosella, J Mataj, A Matsumoto, Y McHale, C Mechref, Y Mehta, S Melcher, M Melcher, M Mellors, J S	L-118 L-135 L-147 L-115 L-128 L-136 L-152 L-134 L-112 L-116 L-111 L-107 L-133 L-140 L-150 L-144	Ruotolo, B S Sarg, B Sarg, B Satzer, P Sauer, D G Sauer, D G Sauer, D G Scharl-Hirsch, T Scharl-Hirsch, T Scharl-Hirsch, T Schiel, J Schmidt, S Schneider, T A Schömig, V Schroeder, T Schuster, S Schuster, S	L-108 L-141 L-155 L-133 L-140 L-150 L-133 L-140 L-150 L-125 L-125 L-132 L-146 L-105 L-139 L-116
M Machielse, J Maloisel, J-L Mant, C Mant, C Mant, C Marquardt, M Martosella, J Mataj, A Matsumoto, Y McHale, C Mechref, Y Mehta, S Melcher, M Melcher, M Mellors, J S Mellors, J S Mellors, J S	L-118 L-135 L-147 L-115 L-128 L-136 L-152 L-134 L-112 L-126 L-116 L-111 L-107 L-133 L-140 L-150 L-144 L-145	Ruotolo, B S Sarg, B Sarg, B Satzer, P Sauer, D G Sauer, D G Sauer, D G Scharl-Hirsch, T Scharl-Hirsch, T Scharl-Hirsch, T Schiel, J Schmidt, S Schneider, T A Schömig, V Schroeder, T Schuster, S Schuster, S Schwaminger, S	L-108 L-141 L-155 L-133 L-140 L-150 L-133 L-140 L-150 L-125 L-132 L-146 L-105 L-105 L-139 L-116 L-129 L-119
M Machielse, J Maloisel, J-L Mant, C Mant, C Mant, C Marquardt, M Martosella, J Mataj, A Matsumoto, Y McHale, C Mechref, Y Mehta, S Melcher, M Melcher, M Mellors, J S Mellors, J S Miles, W	L-118 L-135 L-147 L-115 L-128 L-136 L-152 L-134 L-112 L-126 L-116 L-111 L-107 L-133 L-140 L-150 L-144 L-145 L-129	Ruotolo, B S Sarg, B Sarg, B Satzer, P Sauer, D G Sauer, D G Sauer, D G Scharl-Hirsch, T Scharl-Hirsch, T Scharl-Hirsch, T Schiel, J Schmidt, S Schneider, T A Schömig, V Schroeder, T Schuster, S Schuster, S Schwaminger, S Schweiger, S	L-108 L-141 L-155 L-133 L-140 L-150 L-133 L-140 L-150 L-125 L-125 L-132 L-146 L-105 L-139 L-116 L-129 L-119
M Machielse, J Maloisel, J-L Mant, C Mant, C Mant, C Marquardt, M Martosella, J Mataj, A Matsumoto, Y McHale, C Mechref, Y Mehta, S Melcher, M Melcher, M Mellors, J S Mellors, J S Miles, W Mitri, K	L-118 L-135 L-147 L-115 L-128 L-136 L-152 L-134 L-112 L-126 L-116 L-111 L-107 L-133 L-140 L-150 L-144 L-145 L-129 L-112	Ruotolo, B S Sarg, B Sarg, B Satzer, P Sauer, D G Sauer, D G Sauer, D G Scharl-Hirsch, T Scharl-Hirsch, T Scharl-Hirsch, T Schiel, J Schmidt, S Schneider, T A Schömig, V Schroeder, T Schuster, S Schuster, S Schwaminger, S Schweiger, S Serra, M	L-108 L-141 L-155 L-133 L-140 L-150 L-133 L-140 L-150 L-125 L-125 L-132 L-146 L-105 L-105 L-119 L-119 L-119
M Machielse, J Maloisel, J-L Mant, C Mant, C Mant, C Marquardt, M Martosella, J Mataj, A Matsumoto, Y McHale, C Mechref, Y Mehta, S Melcher, M Melcher, M Mellors, J S Mellors, J S Miles, W Mitri, K Monks, K	L-118 L-135 L-147 L-115 L-128 L-136 L-152 L-134 L-112 L-126 L-116 L-111 L-107 L-133 L-140 L-150 L-144 L-145 L-129 L-112 L-142	Ruotolo, B S Sarg, B Sarg, B Satzer, P Sauer, D G Sauer, D G Sauer, D G Scharl-Hirsch, T Scharl-Hirsch, T Scharl-Hirsch, T Schiel, J Schmidt, S Schneider, T A Schömig, V Schroeder, T Schuster, S Schuster, S Schwaminger, S Schweiger, S	L-108 L-141 L-155 L-133 L-140 L-150 L-133 L-140 L-150 L-125 L-125 L-132 L-146 L-105 L-139 L-116 L-129 L-119
M Machielse, J Maloisel, J-L Mant, C Mant, C Mant, C Marquardt, M Martosella, J Mataj, A Matsumoto, Y McHale, C Mechref, Y Mehta, S Melcher, M Melcher, M Mellors, J S Mellors, J S Miles, W Mitri, K Monks, K Mosor, M	L-118 L-135 L-147 L-115 L-128 L-136 L-152 L-134 L-112 L-126 L-116 L-111 L-107 L-133 L-140 L-150 L-144 L-145 L-129 L-112 L-142 L-140	Ruotolo, B Sarg, B Sarg, B Sarg, B Satzer, P Sauer, D G Sauer, D G Sauer, D G Scharl-Hirsch, T Scharl-Hirsch, T Scharl-Hirsch, T Scharl-Hirsch, T Schiel, J Schmidt, S Schneider, T A Schömig, V Schroeder, T Schuster, S Schuster, S Schwaminger, S Schwaminger, S Schweiger, S Serra, M Sharma, A Sharma, A Sharp, J S	L-108 L-141 L-155 L-133 L-140 L-150 L-133 L-140 L-150 L-125 L-132 L-146 L-105 L-139 L-116 L-129 L-119 L-139 L-117 L-131 L-151 L-151
M Machielse, J Maloisel, J-L Mant, C Mant, C Mant, C Marquardt, M Martosella, J Mataj, A Matsumoto, Y McHale, C Mechref, Y Mehta, S Melcher, M Melcher, M Mellors, J S Mellors, J S Miles, W Mitri, K Monks, K	L-118 L-135 L-147 L-115 L-128 L-136 L-152 L-134 L-112 L-126 L-111 L-107 L-133 L-140 L-150 L-144 L-145 L-129 L-112 L-142 L-140 L-150	Ruotolo, B Sarg, B Sarg, B Satzer, P Sauer, D G Sauer, D G Sauer, D G Scharl-Hirsch, T Scharl-Hirsch, T Scharl-Hirsch, T Schiel, J Schmidt, S Schneider, T A Schömig, V Schroeder, T Schuster, S Schuster, S Schwaminger, S Schweiger, S Schweiger, S Serra, M Sharma, A Sharma, A Sharp, J S Silva, R	L-108 L-141 L-155 L-133 L-140 L-150 L-133 L-140 L-150 L-125 L-132 L-146 L-105 L-139 L-116 L-129 L-119 L-139 L-119 L-131 L-147 L-131
M Machielse, J Maloisel, J-L Mant, C Mant, C Mant, C Marquardt, M Martosella, J Mataj, A Matsumoto, Y McHale, C Mechref, Y Mehta, S Melcher, M Melcher, M Mellors, J S Mellors, J S Miles, W Mitri, K Monks, K Mosor, M Mosor, M	L-118 L-135 L-147 L-115 L-128 L-136 L-152 L-134 L-112 L-126 L-116 L-111 L-107 L-133 L-140 L-150 L-144 L-145 L-129 L-112 L-142 L-140	Ruotolo, B Sarg, B Sarg, B Sarg, B Satzer, P Sauer, D G Sauer, D G Sauer, D G Scharl-Hirsch, T Scharl-Hirsch, T Scharl-Hirsch, T Scharl-Hirsch, T Schiel, J Schmidt, S Schneider, T A Schömig, V Schroeder, T Schuster, S Schuster, S Schwaminger, S Schwaminger, S Schweiger, S Serra, M Sharma, A Sharma, A Sharp, J S	L-108 L-141 L-155 L-133 L-140 L-150 L-133 L-140 L-150 L-125 L-132 L-146 L-105 L-139 L-116 L-129 L-119 L-139 L-117 L-131 L-151 L-151

Sood, A	L-124	
Steppert, P	L-127	
T		
Tian, Y	L-123	
Tover, A	L-146	
Tscheliessnig, R	L-139	
Tsonev, L	L-106	
Turner, A	L-125	
Tymiak, A	L-117	
U		
U Umeda, Y	L-126	
	L-126 L-146	
Umeda, Y	_ · - •	
Umeda, Y	_ · - •	
Umeda, Y Urve, T	_ · - •	
Umeda, Y Urve, T V	L-146	
Umeda, Y Urve, T V Vajda, J	L-146	
Umeda, Y Urve, T V Vajda, J Valdez, A	L-146 L-152 L-104	

W	
Wagner, B	L-129
Walch, N	L-133
Walch, N	L-140
Walch, N	L-150
Wild, A	L-135
Wirth, M	L-153
Wolff, M	L-120
Woods, R J	L-124
X	
Xie, B	L-124
Υ	
Yandrofsky, K	L-125
Yang, E	L-103
Yang, Y	L-112
Z	
Zhang, T	L-102
Zhang, L	L-107